

1 BASEMENT FLOOR PLAN 1/4" = 1'-0"

## GENERAL NOTES - FLOOR PLANS

- THE CONTRACTOR SHALL VERIFY THE EXACT LOCATION OF EACH DEVICE/OBJECT DIMENSIONED IN THE DRAWING PRIOR TO
- INSTALLATION/CONSTRUCTION. REFER TO DEMOLITION DRAWINGS FOR MORE INFORMATION.
- AREAS SHOWN AS GREY/NIC ARE OUTSIDE SCOPE OF WORK.
- REFER TO FINISH SCHEDULE FOR MATERIAL SPECIFICATIONS. INSTALL PER MANUFACTURER RECOMMENDATIONS.
- PAINT ALL GRILLS & VENT COVERS TO MATCH ADJACENT WALL COLOR. USE DTM PAINT AS REQUIRED.
- REFER TO A400 SERIES FOR ENLARGED PLANS, DIMENSIONS, AND
- NOTATIONS. REFER TO PLUMBING FIXTURE & ACCESSORY SCHEDULE AND INSTALL
- PER MANUFACTURER INSTALLATION INSTRUCTIONS. REFER TO ELEVATIONS FOR ADDITIONAL WALL FINISHES AS TAGGED &
- REFER TO GENERAL INFORMATION SHEETS A005 FOR MOUNTING HEIGHTS/LOCATIONS AND REQUIRED CLEARANCES IN ACCESSIBLE
- REFER TO KEC DRAWINGS FOR EQUIPMENT REFER TO MEP DRAWNGS FOR MORE INFORMATION ON MECHANICAL,
- ELECTRICAL, AND PLUMBING RELATED SCOPE. FURNISH AND INSTALL MILLWORK. COORDINATE WITH DESIGNER ON
- SHOP DRAWINGS AND FINISHES. SEE ENLARGED SECTIONS, PLANS, OR DETAILS AS REFERENCED.

## KEY NOTES - NEW CONSTRUCTION PLAN <

- 24" HIGH COUNTER 42" HIGH COUNTER
- HALF HEIGHT WALL
- EXG WOOD POST
- EXG BRICK FLOOR
- EXG CONCRETE STEP

#### 3333 K Street NW\_Suite 60 WASHINGTON, DC 20007

- [T] 202.350.4244
- 202.350.4245 [W] 3877.DESIGN

### COPYRIGHT NOTICE:

Studio3877 expressly reserves its common law copyright and other property rights to these plans. These plans are not to be reproduced, changed, or copied in any form or manner whatsoever, nor are they to be assigned to any third party without obtaining the express written permission and consent of Studio3877.

CALL YOUR MOTHER BAGELS 3301 GEORGIA AVE. NW WASHINGTON, DC 20010 (T) 202.258.6832

FACE ASSOCIATES 1420 BEVERLY RD, SUITE 230 MCLEAN, VA 22101 (T) 703.902.1147 (F) 703.760.0749

FOOD SERVICE CONSULTANT: ACME RESTAURANT EQUIPMENT 8229 SANDY COURT SAVAGE, MD 20763 (T)410.792.2333 (F)410.792.0395

# **FOR PERMIT**

#### DRAWING DATA

## **CYM BAGELS**

**3428 O STREET NW WASHINGTON, DC 20007** 

ISSUE NO.	ISSUE	DATE	
01	OGB SUBMISSION	6/12/2019	
02	VELOCITY PERMIT SUBMISSION	6/25/2019	

REVISION

SEAL & SIGNATURE:

REV NO.

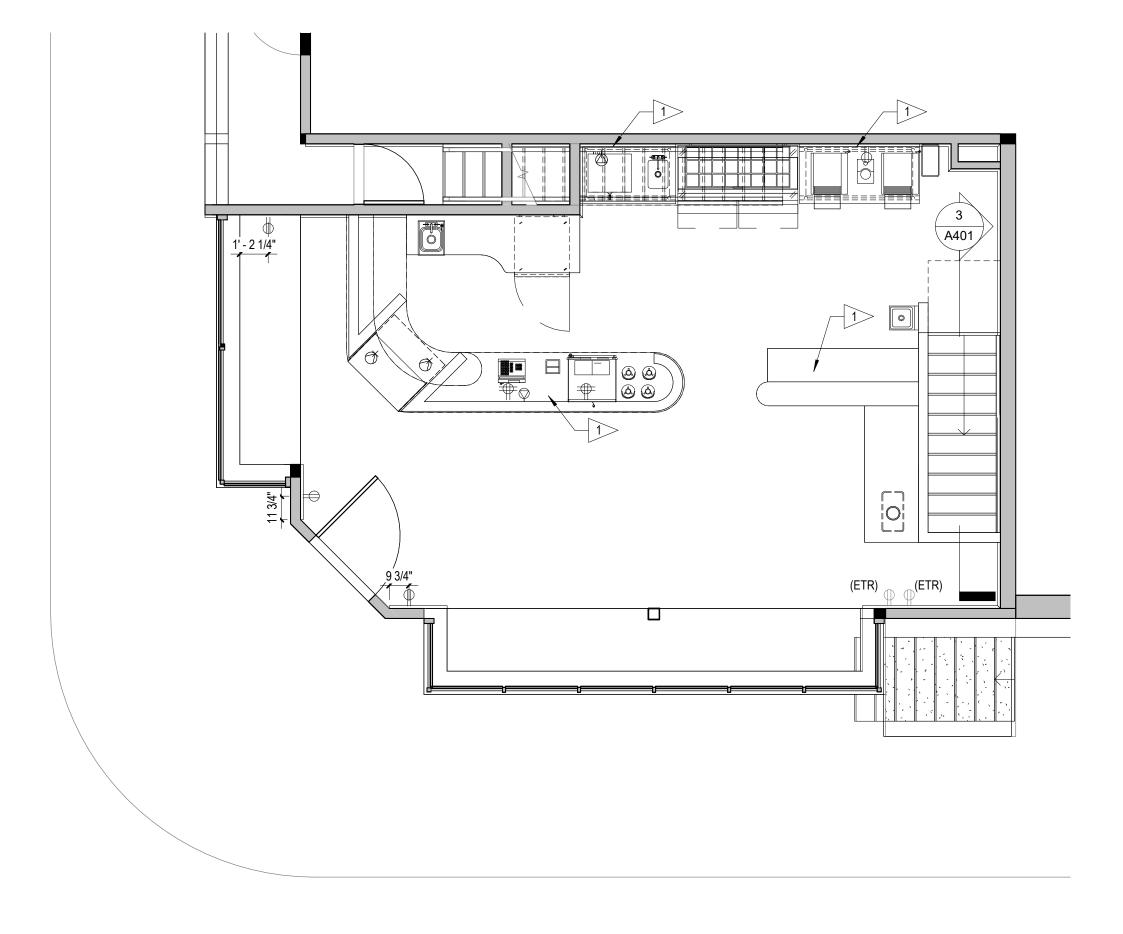


SHEET TITLE: FLOOR PLANS

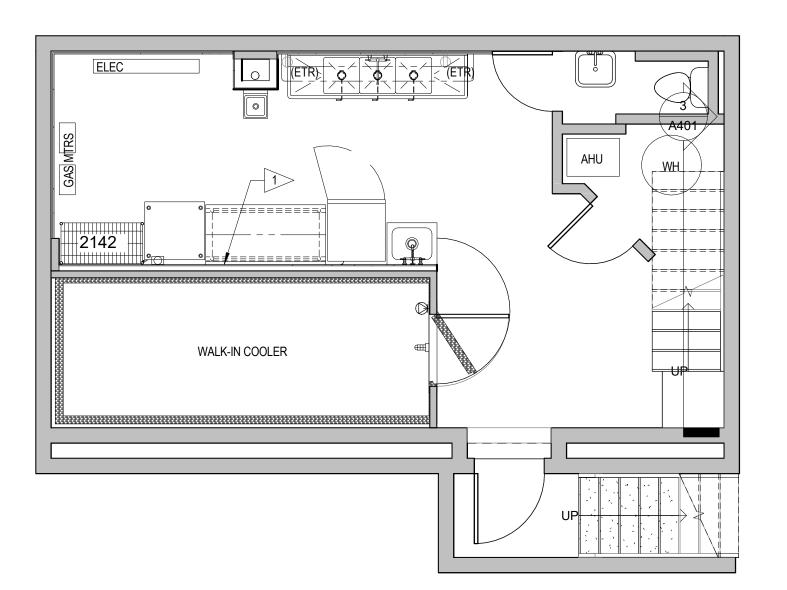
PROJECT NO: Project Number

05.14.2019

1/4" = 1'-0"



2 FIRST FLOOR - TD&E A104 1/4" = 1'-0"



1 BASEMENT - TD&E 1/4" = 1'-0"

## GENERAL NOTES - FLOOR PLANS

- A. THE CONTRACTOR SHALL VERIFY THE EXACT LOCATION OF EACH DEVICE/OBJECT DIMENSIONED IN THE DRAWING PRIOR TO INSTALLATION/CONSTRUCTION.
- B. REFER TO DEMOLITION DRAWINGS FOR MORE INFORMATION.C. AREAS SHOWN AS GREY/NIC ARE OUTSIDE SCOPE OF WORK.
- D. REFER TO FINISH SCHEDULE FOR MATERIAL SPECIFICATIONS. INSTALL PER MANUFACTURER RECOMMENDATIONS.
   E. PAINT ALL GRILLS & VENT COVERS TO MATCH ADJACENT WALL COLOR.
- USE DTM PAINT AS REQUIRED.

  F. REFER TO A400 SERIES FOR ENLARGED PLANS, DIMENSIONS, AND
- NOTATIONS.
  G. REFER TO PLUMBING FIXTURE & ACCESSORY SCHEDULE AND INSTALL PER MANUFACTURER INSTALLATION INSTRUCTIONS.
- H. REFER TO ELEVATIONS FOR ADDITIONAL WALL FINISHES AS TAGGED & SCHEDULED.
- I. REFER TO GENERAL INFORMATION SHEETS A005 FOR MOUNTING HEIGHTS/LOCATIONS AND REQUIRED CLEARANCES IN ACCESSIBLE
- J. REFER TO KEC DRAWINGS FOR EQUIPMENTK. REFER TO MEP DRAWNGS FOR MORE INFORMATION ON MECHANICAL,
- ELECTRICAL, AND PLUMBING RELATED SCOPE.

  L. FURNISH AND INSTALL COVER PLATES (WHITE MATTE ON LIGHT WALLS, BLACK MATTE ON DARK WALLS) SUBMIT SAMPLE TO DESIGNER FOR
- REVIEW.

  M. REFER TO ELECTRICAL AND KITCHEN DRAWINGS FOR MORE
- INFORMATION.

  N. COORDINATE WITH OWNER FOR PLACEMENT OF WIFI AND SOUND SYSTEM DEVICES IN CEILINGS.
- O. COORDINATE WITH MILLWORK DETAILS FOR EXACT
  PLACEMENT/SPECIFICATIONS OF ALL RECEPTACLES INTEGRATED INTO
- MILLWORK.
- P. ALL ELECTRIC RECEPTACLES TO BE MOUNTED AT 18" U.N.O.

## **KEY NOTES - TDE PLAN**

REFERENCE MWK DETAIL FOR POWER/DATA MTG HT

//38//

#### 3333 K Street NW\_Suite 60

WASHINGTON, DC 20007 [T] 202.350.4244 [F] 202.350.4245

[W] 3877.DESIGN

COPYRIGHT NOTICE:

Studio3877 expressly reserves its common law copyright and other property rights to these plans. These plans are not to be reproduced, changed, or copied in any form or manner whatsoever, nor are they to be assigned to any third party without obtaining the express written permission and consent of Studio3877.

CLIENT:
CALL YOUR MOTHER BAGELS

3301 GEORGIA AVE. NW WASHINGTON, DC 20010 (T) 202.258.6832

#### MEP: FACE

FACE ASSOCIATES 1420 BEVERLY RD, SUITE 230 MCLEAN, VA 22101 (T) 703.902.1147 (F) 703.760.0749

FOOD SERVICE CONSULTANT:
ACME RESTAURANT EQUIPMENT
8229 SANDY COURT
SAVAGE, MD 20763
(T)410.792.2333
(F)410.792.0395

# **FOR PERMIT**

DRAWING DATA

ROJECT: CYM BAGELS

3428 O STREET NW WASHINGTON, DC 20007


ISSUE NO.	ISSUE	DATE	
01	OGB SUBMISSION	6/12/2019	
02	VELOCITY PERMIT SUBMISSION	6/25/2019	

REVISION

DATE

SEAL & SIGNATURE:

REV NO.



SHEET TITLE: TD&E PLANS

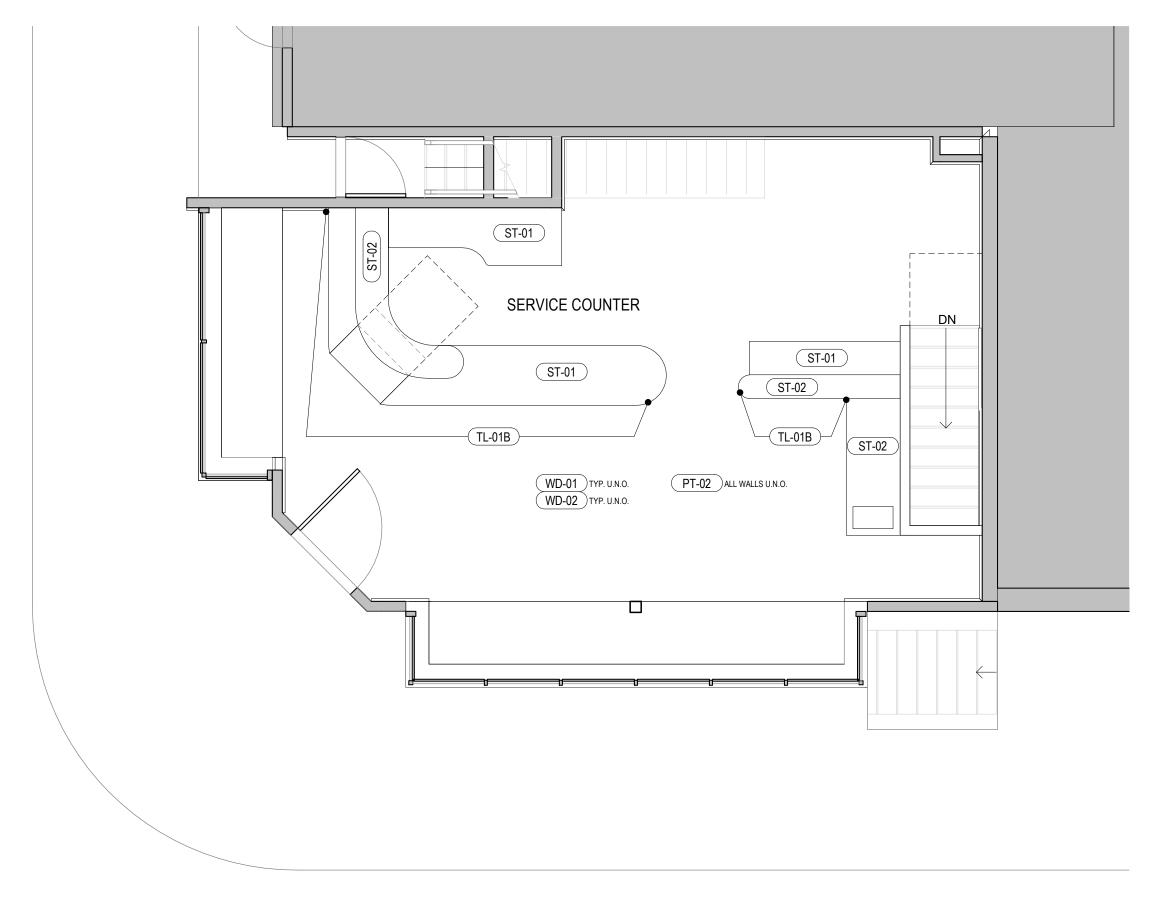
PROJECT NO: Project Number

ATE 04/04/16

SCALE: 1/4" = 1'-0"

A104

FINISH SCHEDULE								
TYPE	DESCRIPTION	MANUFACTURER	PRODUCT	COLOR	FINISH	COMMENTS		
FRP-01	Fiber Reinforced Plastic Wall Panelling					@ Basement		
FRP-02	Fiber Reinforced Plastic Wall Panelling					@ Inside Face of Service Counter		
PT-01	Ceiling Paint	Benjamin Moore			Flat			
PT-02	Wall Paint	Benjamin Moore			Satin			
PT-03	Trim Paint	Benjamin Moore			Semi-Gloss			
PT-04	Door Paint	Benjamin Moore			Semi-Gloss			
PT-05	Ceiling Crown Molding Paint	Benjamin Moore			Semi-Gloss			
RB-01	Rubber Wall Base							
ST-01	Counter Top Solid Surface					Finish according to manufacturer's recommendations		
ST-02	Millwork Top Solid Surface							
TL-01	Wall Tile			White	Grout:			
TL-01B	Wall Tile Base							
WD-01	New Wood Floor Sealer							
WD-02	Wood Wall Base							
WD-03	Millwork Wood							



2 FIRST FLOOR FINISH PLAN 1/4" = 1'-0"

## GENERAL NOTES - FLOOR PLANS

- A. THE CONTRACTOR SHALL VERIFY THE EXACT LOCATION OF EACH DEVICE/OBJECT DIMENSIONED IN THE DRAWING PRIOR TO
- INSTALLATION/CONSTRUCTION. REFER TO DEMOLITION DRAWINGS FOR MORE INFORMATION.
- AREAS SHOWN AS GREY/NIC ARE OUTSIDE SCOPE OF WORK. REFER TO FINISH SCHEDULE FOR MATERIAL SPECIFICATIONS. INSTALL
- PER MANUFACTURER RECOMMENDATIONS. PAINT ALL GRILLS & VENT COVERS TO MATCH ADJACENT WALL COLOR.
- USE DTM PAINT AS REQUIRED. REFER TO A400 SERIES FOR ENLARGED PLANS, DIMENSIONS, AND
- NOTATIONS.
- REFER TO PLUMBING FIXTURE & ACCESSORY SCHEDULE AND INSTALL PER MANUFACTURER INSTALLATION INSTRUCTIONS. REFER TO ELEVATIONS FOR ADDITIONAL WALL FINISHES AS TAGGED &
- SCHEDULED. REFER TO GENERAL INFORMATION SHEETS A005 FOR MOUNTING
- HEIGHTS/LOCATIONS AND REQUIRED CLEARANCES IN ACCESSIBLE
- REFER TO KEC DRAWINGS FOR EQUIPMENT REFER TO MEP DRAWNGS FOR MORE INFORMATION ON MECHANICAL, ELECTRICAL, AND PLUMBING RELATED SCOPE.

## KEY NOTES - FINISH PLAN

- FURNISH AND INSTALL FLOORING, ASSOCIATED UNDERLAYMENTS, AND WALL BASE AS SCHEDULED.
- FURNISH AND INSTALL WALLCOVERING PER MANUF. INSTALLATION INSTRUCTIONS.
- FURNISH AND INSTALL WOOD VENEER. SEAMS TO BE REVIEWED IN THE
- FIELD PENDING SHEET SIZE OF FINAL SELECTION. FURNISH AND INSTALL THRESHOLDS AND TRANSITIONS AS SCHEDULED.
- COORDINATE WITH ADJACENT FLOORING SURFACES.
- FURNISH AND INSTALL WALL TILE, COORDINATING SUBSTRATES, AND

3333 K Street NW\_Suite 60

WASHINGTON, DC 20007 [T] 202.350.4244

202.350.4245 [W] 3877.DESIGN

COPYRIGHT NOTICE:

Studio3877 expressly reserves its common law copyright and other property rights to these plans. These plans are not to be reproduced, changed, or copied in any form or manner whatsoever, nor are they to be assigned to any third party without obtaining the express written permission and consent of Studio3877.

CALL YOUR MOTHER BAGELS

3301 GEORGIA AVE. NW WASHINGTON, DC 20010 (T) 202.258.6832

FACE ASSOCIATES 1420 BEVERLY RD, SUITE 230 MCLEAN, VA 22101 (T) 703.902.1147 (F) 703.760.0749

FOOD SERVICE CONSULTANT: ACME RESTAURANT EQUIPMENT 8229 SANDY COURT SAVAGE, MD 20763 (T)410.792.2333 (F)410.792.0395

# **FOR PERMIT**

DRAWING DATA

**CYM BAGELS** 

**3428 O STREET NW WASHINGTON, DC 20007** 

DATE ISSUE NO. 6/12/2019 OGB SUBMISSION 6/25/2019 VELOCITY PERMIT SUBMISSION DATE

REVISION

SEAL & SIGNATURE:

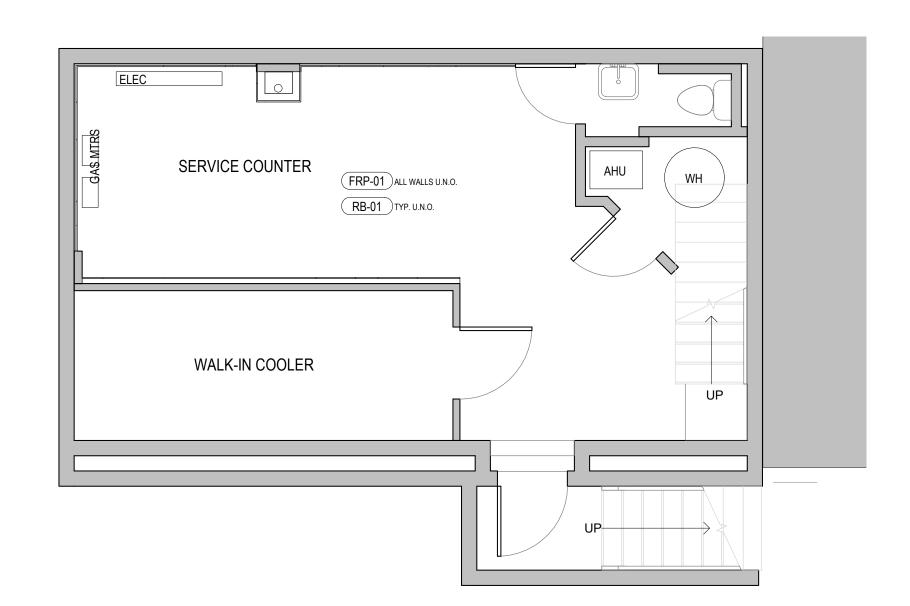
REV NO.



SHEET TITLE: FINISH PLANS PROJECT NO: Project Number

04/04/16

1/4" = 1'-0" SCALE:



1 BASEMENT FLOOR FINISH PLAN
1/4" = 1'-0"